

Sustainable investment means an investment in an economic activity that contributes to an environmental or social objective, provided that the investment does not significantly harm any environmental or social objective and that the investee companies follow good governance

The **EU Taxonomv** is a classification system laid down in Regulation (EU) 2020/852. establishing a list environmentally sustainable economic activities. That Regulation does not lay down a list of socially sustainable economic activities. Sustainable investments with an environmental objective might be aligned with the

Periodic disclosure for the financial product referred to in Article 8, paragraphs 1, 2 and 2a, of Regulation (EU) 2019/2088 and Article 6, first paragraph, of Regulation (EU) 2020/852

Product name:

BBGI Global Infrastructure S.A.

Legal entity identifier: 529900CV0RWCOP5YHK95

Environmental and/or social characteristics

Did this financial product have a sustainable investment objective?					
Yes	●● X No				
It made sustainable investments with an environmental objective:% in economic activities that qualify as environmentally sustainable under the EU Taxonomy in economic activities that do not qualify as environmentally sustainable under the EU Taxonomy	It promoted Environmental/Social (E/S) characteristics and while it did not have as its objective a sustainable investment, it had a proportion of 100% of sustainable investments with an environmental objective in economic activities that qualify as environmentally sustainable under the EU Taxonomy with an environmental objective in economic activities that do not qualify as environmentally sustainable under the EU Taxonomy with a social objective				
It made sustainable investments with a social objective:%	It promoted E/S characteristics, but did not make any sustainable investments				



To what extent were the environmental and/or social characteristics promoted by this financial product met?

Our vision is that we invest to serve and connect people. The social characteristics promoted by this financial product targets to create long-term positive impacts for society, by investing in infrastructure assets that provide citizens with access to essential services, such as: roads and bridges, schools, hospitals, fire and police stations, affordable housing, modern correctional facilities, and clean energy.

To support the social characteristics promoted by this financial product, each of our investments is aligned with at least one of six focused SDGs where we can make the greatest contribution, while we screen 100 per cent of our investments with the aim of ensuring that they do not significantly harm our social objective and follow good governance practices.

By managing social infrastructure assets for our public sector clients, our portfolio contributed to:

- Facilitate education, healthcare and well-being of local communities (SDG 3 and 4).
- Provide access to affordable housing (SDG 11).
- Support safe and accessible travel on roads and public transport (SDG 9 and 11).
- Facilitate access to public services, provide safety to local populations and promote the rule of law (SDG 16).
- Connect communities through reliable transportation networks and support the transition to renewable energy sources (SDG 9).
- Remain resilient and capable of sustaining potential damages caused by climate change (SDG 13).

How did the sustainability indicators perform?

The fund measured the attainment of each of the characteristics promoted using sustainability indicators. Each indicator draws on the societal characteristics and underlying targets of our focused SDGs.

Sustainable Development Goals		Sustainability indicators		Impacts		
	3 GOOD HEALTH AND WELL-BRING	Target 3 Good health and well-being	41 healthcare facilities 26 fire stations	c. 600,000 m ² managed c. 33,000 m ² managed	c. 4 million patients c. 800,000	Hospitals, and primary healthcare centres provide access to healthcare delivery for c. four million patients per year and over 2,400 beds. Fire stations provide c. 800,000 people with protection against fire-related injuries and fatalities and mitigation of air, water and soil pollution caused by fire incidents. Fire stations also play a critical role as part of a first responders' network, supporting local populations.
ial outcomes	4 QUALITY EDUCATION	Target 4 Quality education	33 schools and colleges	c. 430,000 m ² managed	c. 36,000 pupils	Schools and colleges provide c. 36,000 pupils with access to primary, secondary and adult education in an effective learning environment.
Create positive social outcomes	9 METHODO	Target 9 Industry, innovation and	19 roads and bridges	c. 2,800 single- lane kms operated	c. 290 million vehicles	Roads and bridges provide local population with reliable and resilient transport, and reduce travel times for c. 290 million vehicles a year.
		infrastructure	One hydroelectric generation station	132 MW installed	c. 80,000 homes	The maintenance of road networks and bridges is necessary and aims for (i) a reliable and safe access, (ii) reducing traffic congestion, and (iii) decreasing greenhouse gas emissions by reducing transit times. Maintaining road elements, signalling, surfacing, and other security measures is crucial for a safe journey. Hydroelectric power station supports the access to clean and reliable electricity for over 80,000 homes, while providing flood control and domestic water supply.

Sustainable Development Goals		Sustainability indicators Im		Impacts	Impacts	
	11 RECOGNICE	Target 11 Sustainable cities and communities	One fully electric public transit line	c. 39 kms	c. 32 million passengers	Urban rail transport is a safe and sustainable means of public transport for c. 32 million passengers per year, which is powered by electricity.
Create positive social outcomes			Three affordable residential housing and Two community centres	c. 17,000 m ² / 100 units	c. 200 people	Residential housing units support the access to affordable housing for c. 200 people per year, complemented by sport and leisure centres for the local community.
positive			Four police stations	c. 16,000 m² managed	c. 1.5 million people	Police stations promote the rule of law and provide safety for c. 1.5 million people per year.
Create	16 PARE ARTES	Target 16 Peace, justice and strong institutions	Three modern correctional facilities	c. 190,000 m ² managed	c. 2,500 detainees	Modern correctional justice facilities promote the rule of law and are a necessary link in the functioning of judicial systems for c. 2,500 detainees a year.
			Two public administrati on buildings	37,000 m² managed	c. 500,000 people	Public administration buildings provide c. 500,000 people with access to public services.
Do no significant harm	13 game	Target 13 Climate action	100 per cent of our assets are screened for resilience to climate-related hazards and natural disasters.			100% of assets have a medium or lower risk score today considering existing resilience and mitigation measures.

...and compared to previous periods?

Not applicable as the Company did not provide previous periodic report yet.

What were the objectives of the sustainable investments that the financial product partially made and how did the sustainable investment contribute to such objectives?

Our purpose is to deliver social infrastructure for healthier, safer and more connected societies, while creating sustainable value for all stakeholders. The fund determines a sustainable investment as follows:

- (1) The investment contributes to our social objective which is aligned with at least one of SDG listed above as the characteristics promoted by the fund.
- (2) The investment does no significant harm ('DNSH') to our social sustainable investment objective. Our DNSH test is performed against mandatory and optional principal adverse impacts, as defined in Annex I of SFDR. Also, due to the longevity of infrastructure assets, our DNSH test includes the screening of each investment for resilience to climate related hazards and natural disasters.

- (3) The investment meets minimum social safeguards as defined by the *UN Global Compact*, the *OECD Guidelines for Multinational Enterprises* and the *UN Guiding Principles on Business and Human Rights*.
- (4) The investment upholds good governance practices, in particular with respect to sound management structures, employee relations, remuneration of staff and tax compliance.

100% of our investments match the criteria for being sustainable investments with a social objective (cash reserves are excluded).

How did the sustainable investments that the financial product partially made not cause significant harm to any environmental or social sustainable investment objective?

The sustainable investments did not cause significant harm to our social sustainable investment objective. Each sustainable investment is screened, as part of our investment decision-making and monitoring processes. This screening involved:

- Exclusion policy: the Company screened all potential new investments against a predefined exclusion list of certain types of activities that cause significant harm to society and/or the environment, without counterbalancing benefits, such as: adult entertainment, alcohol, tobacco, weapons, nuclear weapons, combat-related activities, fossil fuels, gaseous fuels, coal, destruction of critical habitats, breach of fundamental human rights, modern slavery and human trafficking, money laundering, terrorism financing and gambling. None of our investments breached the above noted criteria.
- **ESG screening:** the Company determined each new investment's compatibility with our ESG policy, searches public data to identify ESG controversies, performs antimoney laundering screening and counter terrorism financing database checks, and seeks when necessary appropriate environmental, climate-risk and technical due diligence carried out by independent third-party experts. None of our investments breached the above noted criteria.
- Principal Adverse Impact ('PAI') indicators: the Company uses its proprietary ESG assessment tool to identify potential significant harm across environmental and social metrics targeted by the PAI indicators listed in Annex I of SFDR. We cover all core areas of our ESG oversight through this ESG KPI survey, as each asset is scored against defined requirements, industry benchmarks, or year-to-year improvement. The assessment also captured the positive social and environmental impacts each asset contributed to, being for its users or local communities. The minimum social and governance safeguards of our DNSH test are also included in this assessment. Each asset is scored, with a 'pass' being greater or equal to 50%, 'average' being greater or equal to 65%, 'good' being greater or equal to 80% and 'excellent' being greater or equal to 90%. In 2022, all our assets, participated to this ESG assessment. 54 assets scored 'excellent' or 'good', two assets scored 'average'.

Principal adverse impacts are the most significant negative impacts of investment decisions on sustainability factors relating to environmental, social and employee matters, respect for human rights, anticorruption and antibribery matters.

- **Engagement:** Where we identify areas of improvement regarding any of the PAI metrics, our greatest leverage is through engagement with our key stakeholders. If a score is 'average' or 'good', asset managers are encouraged to actively engage with the projects' key stakeholders and work to improve the score. And if a project already has an 'excellent' score, focus is directed to maintaining consistency and further improvements. BBGI rarely has operational control at its Portfolio Companies, so the achievement of improvements ultimately relies on shared ambitions and collaboration with our public sector clients. We focused our engagement activities towards:
 - sharing the results of our climate risk monitoring across Portfolio Companies' boards and with our public sector clients, and
 - sharing utility data collection best practices with our subcontractors to improve the GHG inventory process across all assets.

100% of our investments were assessed against our exclusion policy, ESG screenings and PAI metrics.

How were the indicators for adverse impacts on sustainability factors taken into account?

For sustainable investments, as set out above, BBGI considered the PAI indicators across all aspects of the investment cycle from initial screening through to end of investment life.

Sourcing:

By applying its exclusion criteria, the Company considered, amongst other criteria, the exposure to companies active in the fossil fuel sector (PAI indicator #4) and the exposure to controversial weapons (PAI indicator #16).

Stewardship:

To establish a strong governance framework across our investments, we ensure that each investment has robust ESG policies and procedures in place. The set of standard policies, related to PAI, which we implemented included:

- Biodiversity policy (PAI indicator #8-9)
- Code of Conduct, including anti-bribery, anti-corruption and non-discrimination (PAI indicator #20)
- Health and Safety (workplace accident prevention policies) (PAI indicator #17)
- Anti-slavery & Human Trafficking policy (Modern Day Slavery) (PAI indicator #12-13 and 19)
- Responsible Contractor (PAI indicator #18)

While we recommend these standard ESG policies at all Portfolio Companies, it is not always possible to achieve 100% adoption when we have co-shareholders.

To implement our ESG oversight, the Company:

- Led a series of webinars for our subcontractors to assist them in the process of gathering GHG-related data.
- Collected relevant data for each PAI indicator through engagement with Portfolio Companies' subcontractors.
- Used our proprietary evaluation methodology to calculate the overall ESG score for the portfolio and comparing individual Portfolio Companies' scores against minimum requirements, industry benchmarks, or improvement over time.

 Reported to the Management Board, ESG Committee and Asset Management team the portfolio's overall performance which highlighted areas for improvement for the following years.

Monitoring:

The ESG KPI survey, composed of 100+ questions, covers all core areas of our ESG oversight. The topics covered in the ESG KPI survey were selected based on their materiality, either because of impacts the investments could cause on the environment and society or because of the positive impacts it contributes to.

Our ESG monitoring covers the following topics:

- Environment: GHG emissions (PAI indicator #1-3) and GHG reduction targets, implementation of efficiency measures for energy, water and waste, (PAI indicator #5-7, 10-11), biodiversity (PAI indicator #8-9), water usage and water recycling (PAI indicator #10), waste management (PAI indicator #11), certifications and environmental management systems, and positive environmental impacts.
- Social: human rights (PAI indicator #12-13 and 19), board gender diversity (PAI indicator #15), health and safety (PAI indicator #17), gender pay gap (PAI indicator #14), supplier's responsible business practices (PAI indicator #18), and positive social impacts.
- Governance: general governance, anti-corruption and anti-bribery matters (PAI indicator #20), delegation and oversight, data and cyber security, risk and compliance.

Were sustainable investments aligned with the OECD Guidelines for Multinational Enterprises and the UN Guiding Principles on Business and Human Rights? Details:

Yes, the screening processes forming part of our due diligence and ESG monitoring confirmed that across our portfolio, all our sustainable investments apply governance processes aligned with the *UN Global Compact Ten Principles*, the *OECD Guidelines for Multinational Enterprises* and the *UN Guiding Principles on Business and Human Rights* (PAI indicator #12-13). Across our portfolio, 100% of our assets have implemented an Anti-slavery & Human Rights policy, while 98% implemented our Responsible Contractor policy or an equivalent policy. There have been no cases or incidents related to human rights issues reported by our Portfolio Companies.

Full due diligence was performed for all investments, including AML/KYC controls, in accordance with established internal procedures. The key counterparties (vendors, equity partners, etc.), including their ultimate beneficial owners where applicable, were added to the Company's database for daily screening against the most up to date watchlists maintained by the UN, EU, FATF and national regulators to identify any alerts relating to money laundering or terrorism financing concerns, criminal investigations or prosecutions, targeted financial sanctions or adverse media in relation to those counterparties. The latest watchlist data is provided by Dow Jones using the uComply name screening software. This screening is performed on a daily basis with all alerts being dealt with in a timely manner by the Compliance Function and escalated to the Management Board when necessary, in accordance with the Company's AML/CTF Policy.



How did this financial product consider principal adverse impacts on sustainability factors?

Principal Adverse Sustainability Impact indicators

How were the Principal Adverse Sustainability Impact indicators taken into account?

Climate and other environment-related indicators

Greenhouse gas emissions and Energy performance

- 1. GHG emissions
- The GHG emissions from our investments represent our 'Financed Emissions'.

separately from GHG emissions related to operational assets.

- 2. Carbon footprint
- 3. GHG intensity of investee companies

Financed Emissions cover the Portfolio Companies' scopes 1, 2 and to the extent possible material scope 3 emissions (when they are material to the Portfolio Company's activities). BBGI is in the process of collecting a GHG inventory from all its Portfolio Companies. 100% of Portfolio Companies were requested to report scope 1, 2 and to the extent possible material scope 3 from 2022 onwards. 2019 was selected as the baseline year against which progress will be measured going forward, as it was considered the most recent full year which was 'typical' of normal operations and not impacted by the effects of the global pandemic. If a portfolio company does not disclose this information or when the data is not available, it is estimated where possible. GHG emissions from assets which are in construction are also accounted for, and will be reported

BBGI will disclose GHG emissions from our investments, carbon footprint and GHG intensity of Portfolio Companies in accordance with the GHG Protocol operational control approach within its PAI statement, which will be published no later than 30 June 2023. The assumptions, scope, boundaries and all calculations in carbon inventories will either be validated with or performed by an external advisor.

- 4. Exposure to companies active in the fossil fuel sector
- In line with its exclusion policy, BBGI's has no investment in the fossil fuel sector.
- 5. Share of non- renewable energy consumption and production
- BBGI's Portfolio Companies typically have no control of an asset's source of energy, as certain utilities such as electricity procurement directly by the public sector client. We nevertheless endeavour to use our influence to encourage the switch to renewable energy sources where an opportunity presents itself.
- 6. Energy consumption intensity per high impact climate sector

Construction of new infrastructure or rehabilitation of existing infrastructure in high impact climate sector (maintenance of roads, bridges and rail infrastructure) can have high energy intensity. BBGI's portfolio contains 'High impact climate sectors', which for BBGI's portfolio corresponds to transportation investments (under the NACE Code H52.2.1 - Service activities incidental to land transportation). At 31 December 2022, 53% of BBGI's portfolio was invested in transportation assets.

In this regard, BBGI encouraged the increased use of renewable energy sources, and the decrease of the share of non-renewable energy, either consumed or produced. BBGI will disclose the energy consumption intensity for the transportation sector as for all our other investments, in accordance with the GHG Protocol operational control approach and within its PAI statement, which will be published no later than 30 June 2023.

 Breakdown of energy consumption by type of non-renewable sources of energy BBGI is in the process of collecting a utility data inventory from all its Portfolio Companies. If a Portfolio Company does not disclose this information or when the data is not available, it is estimated where possible. BBGI will disclose the breakdown of energy consumption by type of non-renewabl sources of energy from our investments, within its PAI statement, which will be published no later than 30 June 2023.

Biodiversity

- Activities negatively affecting biodiversitysensitive areas
- 9. Natural species and protected areas

While transportation assets provide economic benefits, aim to reduce traffic volumes, and support the safe and efficient movement of goods and people, BBGI recognises the impact that building, operating, and maintaining transportation infrastructure can have on biodiversity-sensitive areas. Four of our transportation assets are in areas where their construction and usage may cause damage to surrounding biodiversity or natural species. These projects were initiated by our public sector clients, in compliance with national and supranational environmental regulations. In case required by the public sector client compensatory, mitigation and protecting measures were implemented during construction.

Water and Waste

10. Emissions to water

All our infrastructure investments are required to comply with local and national regulations regarding water treatment. BBGI monitors whether any emissions to water have been generated by a Portfolio Company. BBGI engages with the small number of Portfolio Companies in question, to enquire whether any water containing pollutants could have been released to surface water, ground water or rivers without any prior treatment.

BBGI will disclose emissions to water from our investments within its PAI statement, which will be published no later than 30 June 2023.

11. Hazardous waste and radioactive waste ratio

All our infrastructure investments are required to comply with local and national regulations regarding hazardous waste treatments. BBGI monitors whether any hazardous waste or radioactive waste could have been generated by the Portfolio Company. BBGI engages with the small number of Portfolio Companies in question, to enquire whether radioactive or hazardous waste could have been sent to landfill without any prior treatment, .

BBGI will disclose emissions to water from our investments within its PAI statement, which will be published no later than 30 June 2023.

Social and employee, respect for human rights, anti-corruption and anti bribery matters

Social and employee matters

12. Violations of United
Nations Global
Compact (UNGC)
principles and
Organisation for
Economic Cooperation
and Development
(OECD) Guidelines for
Multinational
Enterprises

The screening processes forming part of our due diligence and ESG monitoring confirmed that across our portfolio, all our sustainable investments apply governance processes aligned with the UN Global Compact Ten Principles, the OECD Guidelines for Multinational Enterprises and the UN Guiding Principles on Business and Human Rights (PAI indicator #12-13). Across our portfolio, 100% of our assets have implemented an Anti-slavery & Human Rights policy, while 98% implemented our Responsible Contractor policy or an equivalent policy. There has been no cases or incidents related to human rights issues reported by our Portfolio Companies.

13. Lack of processes and compliance mechanisms to monitor compliance with UNGC principles and OECD Guidelines for Multinational Enterprises

Full due diligence was performed for all investments, including AML/KYC controls, in accordance with established internal procedures. The key counterparties (vendors, equity partners, etc.), including their ultimate beneficial owners where applicable, were added to the Company's database for daily screening against the most up to date watchlists maintained by the UN, EU, FATF and national regulators to identify any alerts relating to money laundering or terrorism financing concerns, criminal investigations or prosecutions, targeted financial sanctions or adverse media in relation to those counterparties. The latest watchlist data is provided by Dow Jones using the uComply name screening software. This screening is performed on a daily basis with all alerts being dealt with in a timely manner by the Compliance Function and escalated to the Management Board when necessary, in accordance with the Company's AML/CTF Policy.

14. Unadjusted gender pay gap

BBGI monitors remuneration across the group and fair remuneration practice is part of our ESG monitoring. It is impractical for BBGI to report on gender pay gap, as 85% of our Portfolio Companies do not employ any staff. Amongst the 15% remaining, the vast majority have low numbers of staff, making the calculation of a pay gap based on gender bias impossible as the sample set is very small and there are no examples where different genders are performing the same role.

15. Board gender diversity

BBGI acknowledges the importance of board gender diversity and tracks gender diversity across our Portfolio Companies' boards. As at 31 December 2022, our Portfolio Companies' Boards are composed of 88% male and 12% female and 83% of our Portfolio Companies (which employed a minimum of 3 people), have a diversity policy in place.

16. Exposure to controversial weapons (anti-personnel mines, cluster munitions, chemical weapons and biological weapons)

In line with its exclusion policy, BBGI's has no investment in any type of controversial weapons.

17. Investments in companies without workplace accident prevention policies

Health and safety is on the agenda of every Portfolio Company board meeting. Our asset managers actively work with the Portfolio Companies or their management service providers to promote a strong health and safety culture, facilitate the sharing of best practices, and promote appropriate governance structures across our various Portfolio Companies. As directors of these companies, these individuals have personal liability in some jurisdictions which enforces the importance of health and safety aspects.

Health and safety metrics for our entire portfolio are reported quarterly to the Management Board and are part of our annual ESG survey. These metrics include: Lost Time Incident Incidence Rate (LTIIR), Lost Time Incident Frequency Rate (LTIFR), number of recordable lost-time incidents and number of workdays lost to injuries, accidents, fatalities or illnesses at the project.

Across our investments, 100% of our Portfolio Companies and 100% of operators or facilities maintenance contractors have a Health & Safety policy in place. As at 31 December 2022, our Portfolio Companies reported 8 lost-time incidents, taking into consideration the subcontractors working on site.

18. Lack of a supplier code of conduct

As part of our corporate responsibility, we ask our our subcontractors to confirm that they act in compliance with our Responsible Contractor Policy or an equivalent one. As at 31 December 2022, 98% of our Portfolio Companies have endorsed our Responsible Contractor Policy, or have a similar requirement in place when we have co-shareholders.

Human rights

 Share of investments in entities without a human rights policy Our commitment to these principles means that BBGI will expect Portfolio Companies to formally commit to the respect of human rights, and are expected to apply a zero-tolerance approach to human rights violations and incidents.

In line with its exclusion policy, BBGI has no investment in any activity involving breaches of fundamental human rights (e.g. forced labour, child labour).

As at 31 December 2022, 98% of our Portfolio Companies, have an Anti-slavery & Human Trafficking policy in place (or equivalent Modern Day Slavery statement in the UK).

Anti-corruption and bribery

20. Share of investments in entities without policies on anticorruption and antibribery consistent with the United Nations Convention against Corruption BBGI implements a code of conduct as part of the BBGI standard policies and is committed to avoiding corruption in all its forms and to complying with anti-bribery, anti-fraud and anti-money laundering laws applicable to them. As at 31 December 2022, 100% of our Portfolio Companies, have an Anti-bribery and anti-corruption policy in place.



What were the top investments of this financial product?

The list includes the investments constituting the greatest proportion of investments of the financial product during the reference period which is: 1 January 2022 to 31 December 2022.

Largest investments	Sector	% Assets	Country
Ohio River Bridges	Transport	11%	US
Golden Ears Bridge	Transport	10%	Canada
Northern Territory Secure Facilities	Modern correctional facilities	5%	Australia
Victoria Correctional Facilities	Modern correctional facilities	4%	Australia
A1/A6 motorway	Transport	4%	Netherlands
A7 motorway	Transport		Germany
Liverpool & Sefton Clinics (LIFT)	Healthcare		UK
Canada Line	Transport		Canada
Women's College Hospital	Healthcare	19%	Canada
McGill University Health Centre	Healthcare		Canada
M1 Westlink	Transport		UK

What was the proportion of sustainability-related investments?

100% of the investments of BBGI qualified as sustainable investments with a social objective.


What was the asset allocation?

The Company intended to invest a minimum of 75% of its assets in sustainable investments, and such thresholds were met, as follows:

100% of the investments of BBGI are aligned with the Characteristics Promoted (#1 Aligned with E/S characteristics) including:

- 100% of the investments of BBGI qualify as sustainable investments with a social objective (#1A Sustainable Social)
- The cash reserves were excluded.

BBGI had no investments which are either not aligned with the Characteristics Promoted, or do not qualify as sustainable investments.



#1 Aligned with E/S characteristics includes the investments of the financial product used to attain the environmental or social characteristics promoted by the financial product.

The category #1 Aligned with E/S characteristics covers:

- The sub-category **#1A Sustainable** covers environmentally and socially sustainable investments.
- The sub-category **#1B Other E/S characteristics** covers investments aligned with the environmental or social characteristics that do not qualify as sustainable investments.

In which economic sectors were the investments made?

Sector split	% Assets
Transport	53%
Healthcare	20%
Blue light and modern correctional facilities	12%
Education	9%
Affordable housing	3%
Clean energy	2%
Other	1%
	100%
Sectors of the economy that derive revenues from exploration, mining, extraction, production, processing, storage, refining or distribution, including transportation, storage and trade, of fossil fuels	0%

Asset allocation describes the share of investments in specific assets.




To what extent were the sustainable investments with an environmental objective aligned with the EU Taxonomy?

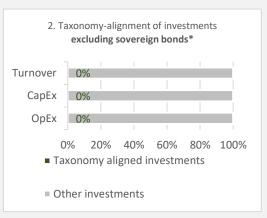
Not applicable as the Company does not have sustainable investments with an environmental objective aligned with the EU Taxonomy.

Did the financial product invest in fossil gas and/or nuclear energy related activities complying with the EU Taxonomy?						
Yes						
In fossil gas	No					

The graphs below show in green the percentage of investments that were aligned with the EU Taxonomy. As there is no appropriate methodology to determine the taxonomyalignment of sovereign bonds*, the first graph shows the Taxonomy alignment in relation to all the investments of the financial product including sovereign bonds, while the second graph shows the Taxonomy alignment only in relation to the investments of the financial product other than sovereign bonds.



No



*For the purpose of these graphs, 'sovereign bonds' consist of all sovereign exposures

What was the share of investments made in transitional and enabling activities?

Not applicable.

How did the percentage of investments that were aligned with the EU Taxonomy compare with previous reference periods?

Not applicable.



What was the share of sustainable investments with an environmental objective not aligned with the EU Taxonomy?

Not applicable.



What was the share of socially sustainable investments?

100% of the investments of BBGI qualified as sustainable investments with a social objective.



What investments were included under "other", what was their purpose and were there any minimum environmental or social safeguards?

BBGI had no investments which were either not aligned with the Characteristics Promoted, or did not qualify as sustainable investments.



What actions have been taken to meet the environmental and/or social characteristics during the reference period?

As stewards of important social infrastructure investments, there are many stakeholders impacted by our actions: users of the infrastructure, communities living next to our assets, our staff, investors, public sector clients, subcontractors, the environment, and society at large.

Proxy voting does not apply to our asset class.

The Company's engagement approach with our key stakeholders, which helped us in achieving the Characteristics Promoted is summarised below:

Company's key stakeholders engaged with to achive the characteristics promoted:	Types of regular engagements:	Engagements taken during the year in relation to the characteristics promoted?
Our public sector clients Satisfied public sector clients are critical to our business model.	 Regular client meetings Service quality feedback Sharing results of our climate risk monitoring Ongoing reporting Net Promoter Score survey 	 Meetings with our clients drives our asset management approach and feeds directly into our decision-making process; lessons learned from one asset are adapted and applied across the portfolio. Examples include early initiatives to implement LED lighting and solar panels on some of our assets, providing a sound business case and encouraging further adoption on other assets.
Our subcontractors Our long-term subcontractors are critical to ensure that we provide our public sector clients with operational and available assets. We monitor our subcontractors to ensure that they conduct their business according to the high standards of ethics and integrity that we expect.	 Sub-contractor monitoring ESG onboarding Annual ESG KPI survey Ongoing ESG engagement topics and joint initiatives 	 Enhancing our monitoring of ESG practices across all Portfolio Companies and their supply chain through pre-existing channels, such as the ESG KPI survey. Additionally, the Company led a series of webinars for our subcontractors to assist them in the process of gathering GHG-related data. That data will assist us in our goal to deliver positive ESG impacts.
Our communities and users The positive experience of the people who use our assets and the communities who live near to our assets are vital to ensuring our success as a responsible global infrastructure investment company.	 Client satisfaction discussed at corporate and Portfolio Companies' level Partnership, sponsorship and donations Community engagement initiatives 	 Supporting initiatives that benefit the communities living near to our assets. In 2022, our Portfolio Companies donated £150,000 to local charities, and offered various employees volunteering. Please refer to the case study on our website: . https://www.bb-gi.com/esg/case-studies/



How did this financial product perform compared to the reference benchmark?

Not applicable.

Reference benchmarks are indexes to measure whether the financial product attains the environmental or social characteristics that they promote.